



COMMUNITY SALES MANAGER

Matt Conedera

CELL: (682) 318-4026 SALES OFFICE: (817) 453-1050

Violet

CLASSIC SERIES

MAPLEWOOD

1940 SILVERLEAF DRIVE, GLENN HEIGHTS, TX 75154

HOMES FROM

\$454,990

2,381 SOUARE FEET

BEDROOMS

2.5
BATHROOMS

2.5
CAR GARAGE















COMMUNITY SALES MANAGER

Matt Conedera

CELL: (682) 318-4026 SALES OFFICE: (817) 453-1050

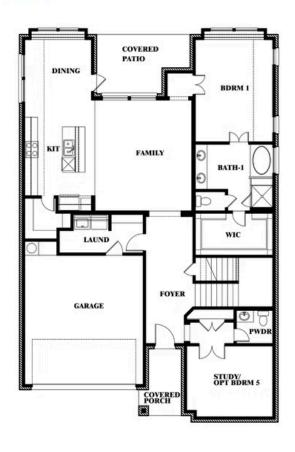
Violet FLOOR PLAN

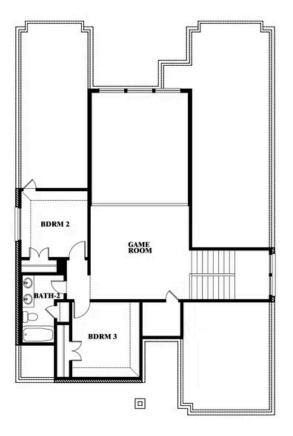
MAPLEWOOD

1940 SILVERLEAF DRIVE, GLENN HEIGHTS, TX 75154









This brochure is for general informational purposes and is to be used as a guide only. Changes may be made during the development process and floorplans, dimensions, fixtures, fittings, finishes and specifications are subject to change without notice. Window placement, balcony configuration, wardrobe sizes and living areas may vary slightly within each plan type. EQUAL HOUSING OPPORTUNITY





COMMUNITY SALES MANAGER

Matt Conedera

CELL: (682) 318-4026 SALES OFFICE: (817) 453-1050

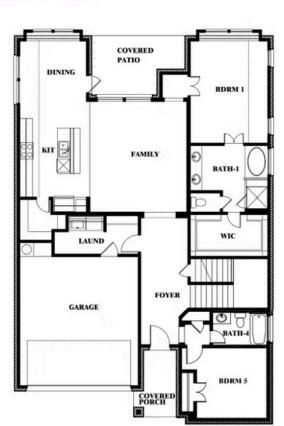
MAPLEWOOD

1940 SILVERLEAF DRIVE, GLENN HEIGHTS, TX 75154

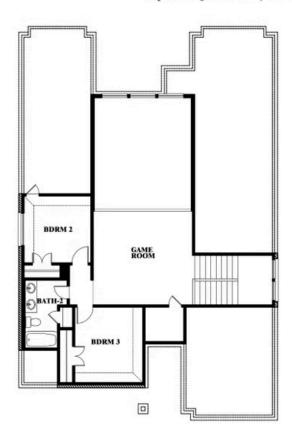
Violet

VIOLET FLOOR PLAN WITH OPTIONAL BEDROOM AT STUDY





Violet Opt. Bed 5 & Bath 4 at Study



This brochure is for general informational purposes and is to be used as a guide only. Changes may be made during the development process and floorplans, dimensions, fixtures, fittings, finishes and specifications are subject to change without notice. Window placement, balcony configuration, wardrobe sizes and living areas may vary slightly within each plan type. EQUAL HOUSING OPPORTUNITY

