



COMMUNITY SALES MANAGER

Glenn Campanile

CELL: (682) 418-9180 SALES OFFICE: (817) 719-9867

Rose

CLASSIC SERIES

WAVERLY ESTATES

209 SADDLETREE DRIVE, JOSEPHINE, TX 75173

HOMES FROM

\$476,990

3,359 SOUARE FEET

BEDROOMS 3.5
BATHROOMS

3 CAR GARAGE















Rose



COMMUNITY SALES MANAGER

Glenn Campanile

CELL: (682) 418-9180 SALES OFFICE: (817) 719-9867

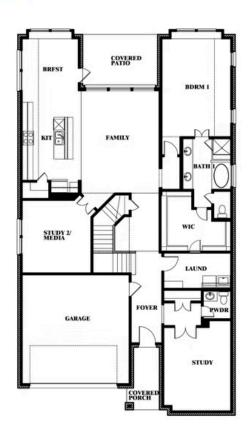
209 SADDLETREE DRIVE, JOSEPHINE, TX 75173

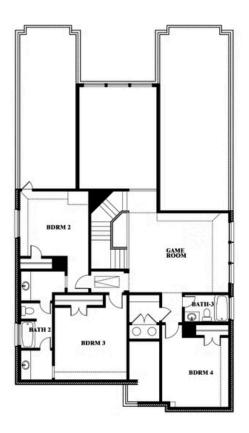
WAVERLY ESTATES



ROSE FLOOR PLAN

Rose





This brochure is for general informational purposes and is to be used as a guide only. Changes may be made during the development process and floorplans, dimensions, fixtures, fittings, finishes and specifications are subject to change without notice. Window placement, balcony configuration, wardrobe sizes and living areas may vary slightly within each plan type. EQUAL HOUSING OPPORTUNITY







COMMUNITY SALES MANAGER

Glenn Campanile

CELL: (682) 418-9180 SALES OFFICE: (817) 719-9867

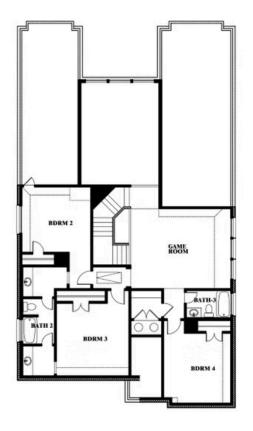
Rose WAVERLY ESTATES 209 SADDLETREE DRIVE, JOSEPHINE, TX 75173

ROSE FLOOR PLAN WITH OPTIONAL BED & BATH AT STUDY









This brochure is for general informational purposes and is to be used as a guide only. Changes may be made during the development process and floorplans, dimensions, fixtures, fittings, finishes and specifications are subject to change without notice. Window placement, balcony configuration, wardrobe sizes and living areas may vary slightly within each plan type. EQUAL HOUSING OPPORTUNITY

