



COMMUNITY SALES MANAGER

Chris Simmons

CELL: (817) 296-7171 SALES OFFICE: (817) 962-2835

Jasmine

CLASSIC SERIES

WATERSCAPE CLASSIC 50S

1034 WATERCOURSE PLACE, ROYSE CITY, TX 75189

HOMES FROM \$398,990

2,098 3 SQUARE FEET BEDROOMS

2.0 BATHROOMS **2** CAR GARAGE















Jasmine Jasmine FLOOR PLAN



COMMUNITY SALES MANAGER

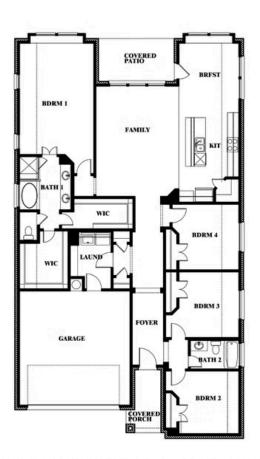
Chris Simmons

CELL: (817) 296-7171 SALES OFFICE: (817) 962-2835

WATERSCAPE CLASSIC 50S 1034 WATERCOURSE PLACE, ROYSE CITY, TX 75189



Jasmine



This brochure is for general informational purposes and is to be used as a guide only. Changes may be made during the development process and floorplans, dimensions, fixtures, fittings, finishes and specifications are subject to change without notice. Window placement, balcony configuration, wardrobe sizes and living areas may vary slightly within each plan type. EQUAL HOUSING OPPORTUNITY





JASMINE FLOOR PLAN WITH OPTIONAL STUDY





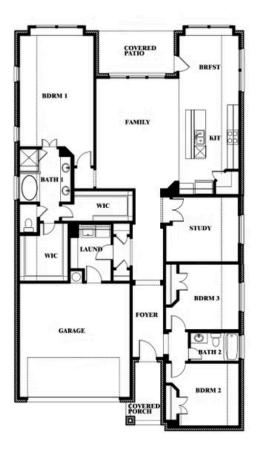
COMMUNITY SALES MANAGER

Chris Simmons

CELL: (817) 296-7171 SALES OFFICE: (817) 962-2835

WATERSCAPE CLASSIC 50S 1034 WATERCOURSE PLACE, ROYSE CITY, TX 75189

> Jasmine Opt. Study at Bed 4



This brochure is for general informational purposes and is to be used as a guide only. Changes may be made during the development process and floorplans, dimensions, fixtures, fittings, finishes and specifications are subject to change without notice. Window placement, balcony configuration, wardrobe sizes and living areas may vary slightly within each plan type. EQUAL HOUSING OPPORTUNITY





JASMINE FLOOR PLAN WITH OPTIONAL POWDER





COMMUNITY SALES MANAGER

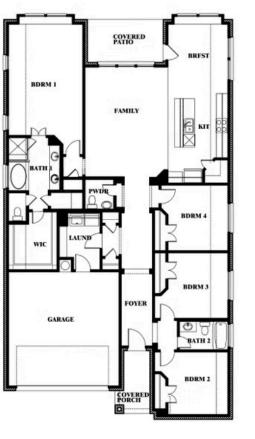
Jasmine

Opt. Powder at Closet

Chris Simmons

CELL: (817) 296-7171 SALES OFFICE: (817) 962-2835

WATERSCAPE CLASSIC 50S 1034 WATERCOURSE PLACE, ROYSE CITY, TX 75189



This brochure is for general informational purposes and is to be used as a guide only. Changes may be made during the development process and floorplans, dimensions, fixtures, fittings, finishes and specifications are subject to change without notice. Window placement, balcony configuration, wardrobe sizes and living areas may vary slightly within each plan type. EQUAL HOUSING OPPORTUNITY





JASMINE FLOOR PLAN WITH OPTIONAL TECH CENTER





COMMUNITY SALES MANAGER

Chris Simmons

CELL: (817) 296-7171 SALES OFFICE: (817) 962-2835

WATERSCAPE CLASSIC 50S 1034 WATERCOURSE PLACE, ROYSE CITY, TX 75189

> Jasmine Opt. Tech Center at Closet



This brochure is for general informational purposes and is to be used as a guide only. Changes may be made during the development process and floorplans, dimensions, fixtures, fittings, finishes and specifications are subject to change without notice. Window placement, balcony configuration, wardrobe sizes and living areas may vary slightly within each plan type. EQUAL HOUSING OPPORTUNITY





JASMINE FLOOR PLAN WITH OPTIONAL BATH 3





COMMUNITY SALES MANAGER

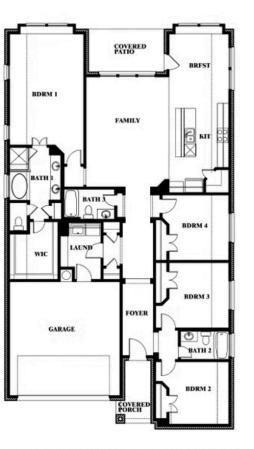
Jasmine

Opt. Bath 3 at Closet

Chris Simmons CELL: (817) 296-7171

SALES OFFICE: (817) 962-2835

WATERSCAPE CLASSIC 50S 1034 WATERCOURSE PLACE, ROYSE CITY, TX 75189



This brochure is for general informational purposes and is to be used as a guide only. Changes may be made during the development process and floorplans, dimensions, fixtures, fittings, finishes and specifications are subject to change without notice. Window placement, balcony configuration, wardrobe sizes and living areas may vary slightly within each plan type. EQUAL HOUSING OPPORTUNITY

