



COMMUNITY SALES MANAGER

John Atlee

CELL: (972) 977-9629 SALES OFFICE: (972) 232-7933

Rose II

CLASSIC SERIES

EMERALD VISTA

1900 EMERALD VISTA BOULEVARD, WYLIE, TX 75098

HOMES FROM

\$660,990

3,557 SOUARE FEET

BEDROOMS

3.5 BATHROOMS 2

















COMMUNITY SALES MANAGER

John Atlee

CELL: (972) 977-9629 SALES OFFICE: (972) 232-7933

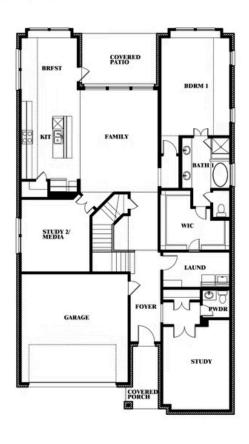
EMERALD VISTA

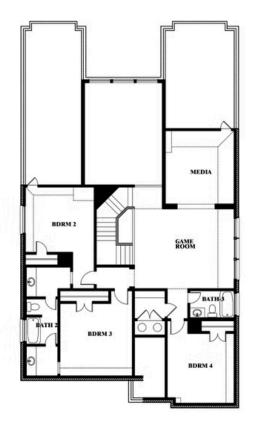
1900 EMERALD VISTA BOULEVARD, WYLIE, TX 75098

Rose II Rose II Floor Plan









This brochure is for general informational purposes and is to be used as a guide only. Changes may be made during the development process and floorplans, dimensions, fixtures, fittings, finishes and specifications are subject to change without notice. Window placement, balcony configuration, wardrobe sizes and living areas may vary slightly within each plan type. EQUAL HOUSING OPPORTUNITY







COMMUNITY SALES MANAGER

John Atlee

CELL: (972) 977-9629 SALES OFFICE: (972) 232-7933

EMERALD VISTA

1900 EMERALD VISTA BOULEVARD, WYLIE, TX 75098

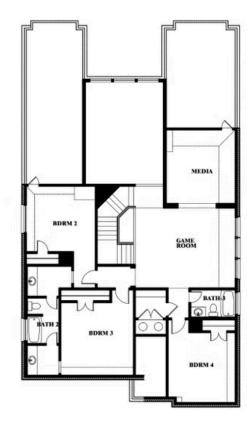
Rose II

ROSE II FLOOR PLAN WITH OPTIONAL BED & BATH AT STUDY





Rose II Opt. Bed & Bath at Study



This brochure is for general informational purposes and is to be used as a guide only. Changes may be made during the development process and floorplans, dimensions, fixtures, fittings, finishes and specifications are subject to change without notice. Window placement, balcony configuration, wardrobe sizes and living areas may vary slightly within each plan type. EQUAL HOUSING OPPORTUNITY

