



# **COMMUNITY SALES MANAGER**

John Atlee

CELL: (972) 977-9629 SALES OFFICE: (972) 232-7933

# **Violet II**

**CLASSIC SERIES** 

### **EMERALD VISTA**

1900 EMERALD VISTA BOULEVARD, WYLIE, TX 75098

**HOMES FROM** 

\$598,990

**2,591** SOUARE FEET

BEDROOMS

2.5
BATHROOMS

2

CAR GARAGE















# **COMMUNITY SALES MANAGER**

John Atlee

CELL: (972) 977-9629 SALES OFFICE: (972) 232-7933

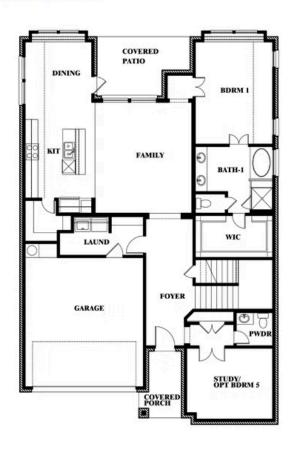
## **EMERALD VISTA**

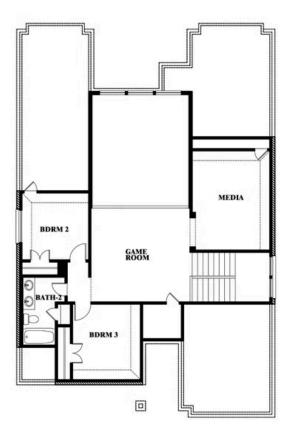
1900 EMERALD VISTA BOULEVARD, WYLIE, TX 75098

# Violet II VIOLET II FLOOR PLAN

# BLOOMFIELD HOMES

# Violet II





This brochure is for general informational purposes and is to be used as a guide only. Changes may be made during the development process and floorplans, dimensions, fixtures, fittings, finishes and specifications are subject to change without notice. Window placement, balcony configuration, wardrobe sizes and living areas may vary slightly within each plan type. EQUAL HOUSING OPPORTUNITY







#### **COMMUNITY SALES MANAGER**

John Atlee

CELL: (972) 977-9629 SALES OFFICE: (972) 232-7933

## **EMERALD VISTA**

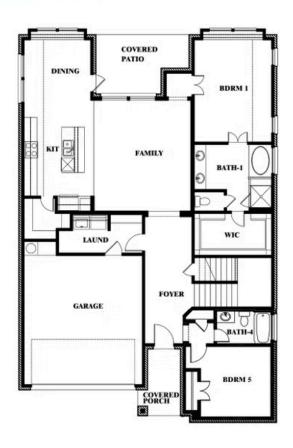
1900 EMERALD VISTA BOULEVARD, WYLIE, TX 75098

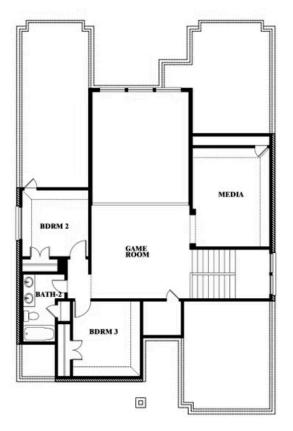
# **Violet II**

VIOLET II FLOOR PLAN WITH OPTIONAL BEDROOM AT STUDY



Violet II Opt. Bed 5 & Bath 4 at Study





This brochure is for general informational purposes and is to be used as a guide only. Changes may be made during the development process and floorplans, dimensions, fixtures, fittings, finishes and specifications are subject to change without notice. Window placement, balcony configuration, wardrobe sizes and living areas may vary slightly within each plan type. EQUAL HOUSING OPPORTUNITY

