



COMMUNITY SALES MANAGER

John Atlee

CELL: (972) 977-9629 SALES OFFICE: (972) 232-7933

Violet III

CLASSIC SERIES

EMERALD VISTA

1900 EMERALD VISTA BOULEVARD, WYLIE, TX 75098

HOMES FROM

\$608,990

2,628 SOUARE FEET

4BEDROOMS

3.5
BATHROOMS

2

CAR GARAGE















COMMUNITY SALES MANAGER

John Atlee

CELL: (972) 977-9629 SALES OFFICE: (972) 232-7933

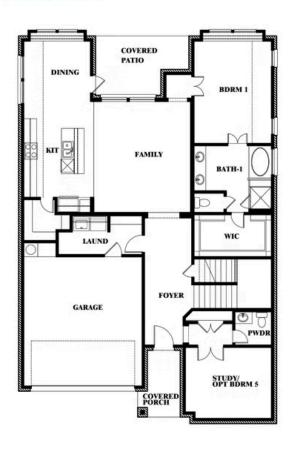
Violet III VIOLET III FLOOR PLAN

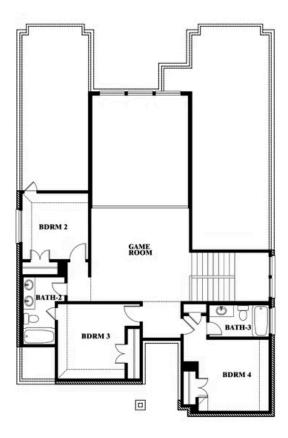
EMERALD VISTA

1900 EMERALD VISTA BOULEVARD, WYLIE, TX 75098



Violet III





This brochure is for general informational purposes and is to be used as a guide only. Changes may be made during the development process and floorplans, dimensions, fixtures, fittings, finishes and specifications are subject to change without notice. Window placement, balcony configuration, wardrobe sizes and living areas may vary slightly within each plan type. EQUAL HOUSING OPPORTUNITY







COMMUNITY SALES MANAGER

John Atlee

CELL: (972) 977-9629 SALES OFFICE: (972) 232-7933

EMERALD VISTA

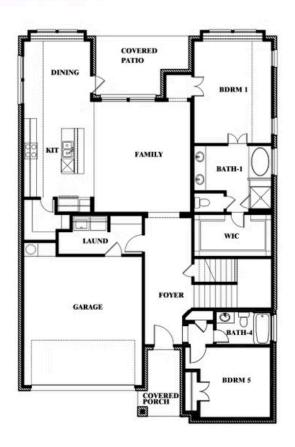
1900 EMERALD VISTA BOULEVARD, WYLIE, TX 75098

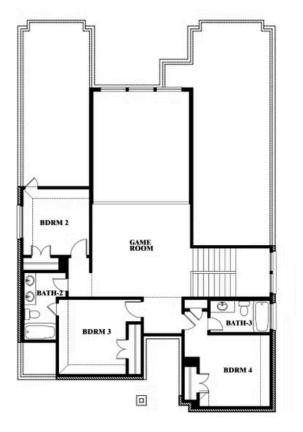
Violet III

VIOLET III FLOOR PLAN WITH BEDROOM AT STUDY









This brochure is for general informational purposes and is to be used as a guide only. Changes may be made during the development process and floorplans, dimensions, fixtures, fittings, finishes and specifications are subject to change without notice. Window placement, balcony configuration, wardrobe sizes and living areas may vary slightly within each plan type. EQUAL HOUSING OPPORTUNITY

