



COMMUNITY SALES MANAGER

Chris Simmons

CELL: (817) 296-7171 SALES OFFICE: (972) 429-3844

Rose

CLASSIC SERIES

KREYMER EAST

1007 SHELDON DRIVE, WYLIE, TX 75098

HOMES FROM

\$665,990

3,359 SOUARE FEET

BEDROOMS 3.5
BATHROOMS

2.5
CAR GARAGE

















COMMUNITY SALES MANAGER

Chris Simmons

CELL: (817) 296-7171 SALES OFFICE: (972) 429-3844

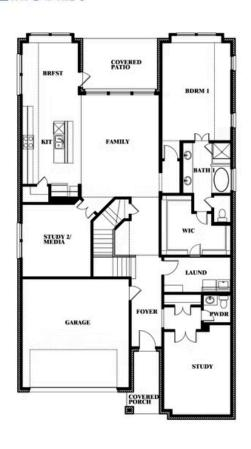
KREYMER EAST

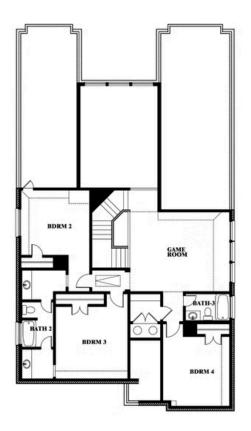
1007 SHELDON DRIVE, WYLIE, TX 75098

Rose rose floor plan

BLOOMFIELD HOMES







This brochure is for general informational purposes and is to be used as a guide only. Changes may be made during the development process and floorplans, dimensions, fixtures, fittings, finishes and specifications are subject to change without notice. Window placement, balcony configuration, wardrobe sizes and living areas may vary slightly within each plan type. EQUAL HOUSING OPPORTUNITY







COMMUNITY SALES MANAGER

Chris Simmons

CELL: (817) 296-7171 SALES OFFICE: (972) 429-3844

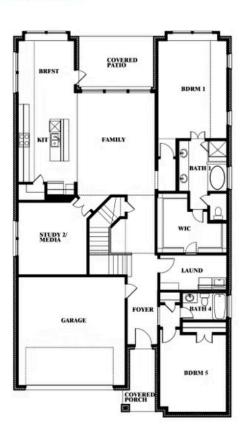
KREYMER EAST

1007 SHELDON DRIVE, WYLIE, TX 75098

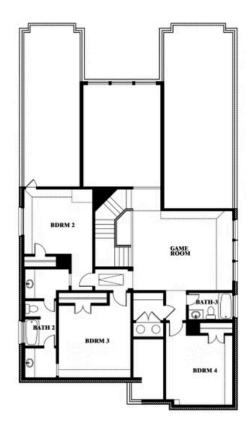
Rose

ROSE FLOOR PLAN WITH OPTIONAL BED & BATH AT STUDY





Rose Opt. Bed & Bath at Study



This brochure is for general informational purposes and is to be used as a guide only. Changes may be made during the development process and floorplans, dimensions, fixtures, fittings, finishes and specifications are subject to change without notice. Window placement, balcony configuration, wardrobe sizes and living areas may vary slightly within each plan type. EQUAL HOUSING OPPORTUNITY

